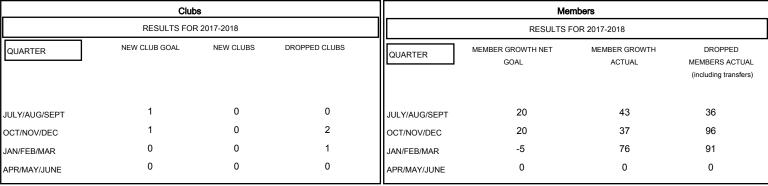


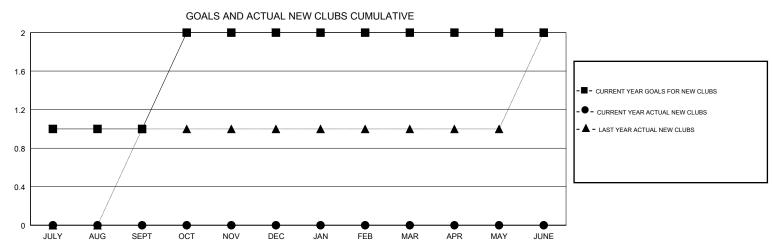
MONTHLY MEMBERSHIP PROGRESS REPORT

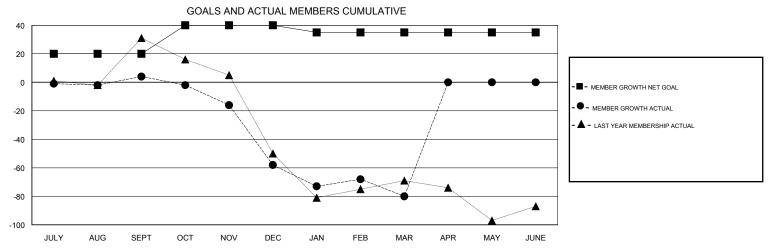
District 2 S1

Results as of: 03/31/2018









DROPPED CLUBS: 3 DROPPED MEMBERS		34 CLUBS OF 52 ADDED 1 OR MORE NEW MEMBERS	GENDER DISTRIBUTION MALE 1,201 (73.05%) FEMALE 443 (26.95%) Women Percentage Fiscal Year Goal: 28%	
DECEASED	11	CLICK HERE FOR CUMULATIVE MEMBERSHIP DATA	TOTAL FAMILY UNIT MEMBERS	208
CLUB CANCELLED	34		FAMILY MEMBERS PAYING HALF	106
OTHER	178		DUES	
TOTAL	223			